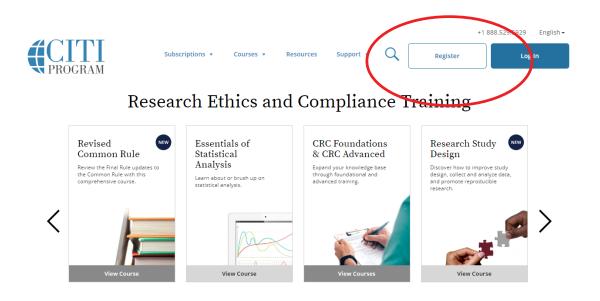
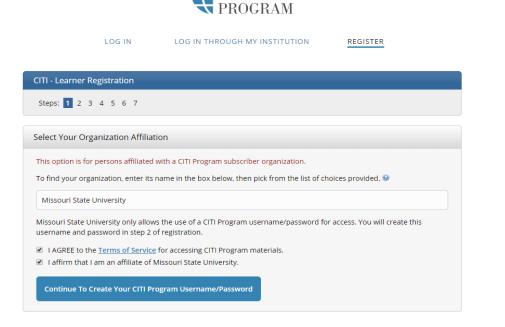
Registering and Signing up for the Correct Course at CITI

Start at: https://www.citiprogram.org/index.cfm?pageID=22

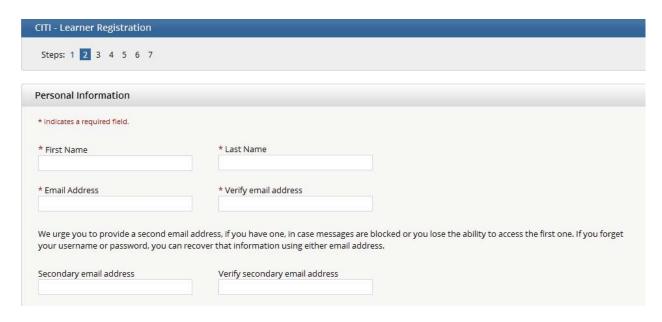


Click "Register"



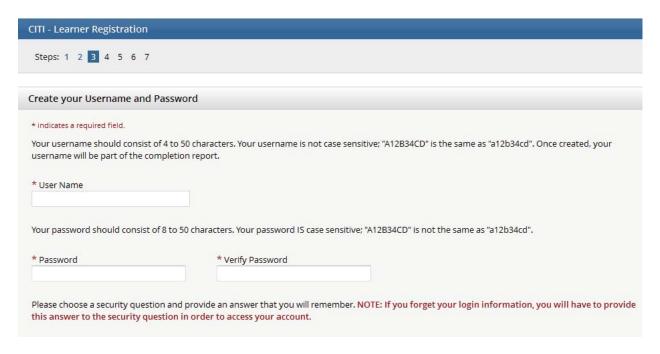
English •

Choose Missouri State University on the "Participating Institutions" drop-down. Read and agreement to the terms of service and affirm that you are an affiliate of Missouri State University then Click "Continue to Step 2"



Fill in the required information.

Click "Continue to Step 3"



Fill in the required information.

Click "Continue to Step 4"

CITI - Learner Registration - Missouri State University
Steps: 1 2 3 4 5 6 7
* indicates a required field.
* Country of Residence
Search for country: Enter full or partial name (e.g., "United States") OR your country's two or three character abbreviation (e.g., "US", "USA"), then pick from the list of choices provided.
Continue To Step 5

Need Help? Support Center

Fill in the required information.

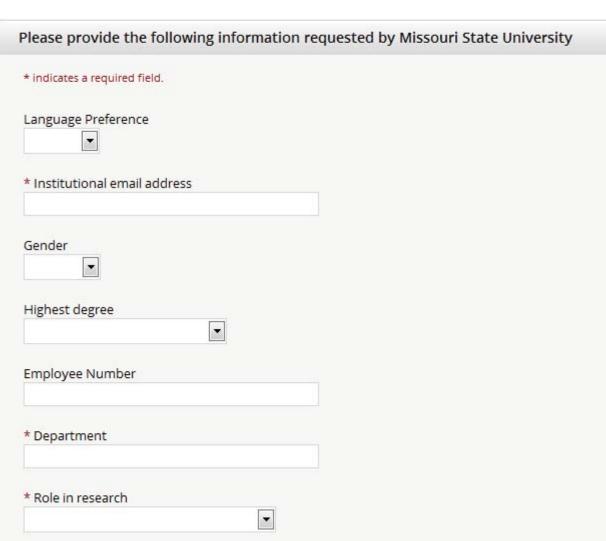
Click "Continue to Step 5"

CITI - Learner Registration
Steps: 1 2 3 4 5 6 7
ndicates a required field.
* Are you interested in the option of receiving Continuing Education Unit (CEU) credit for completed CITI Program courses?
If you answer "yes", you will be provided with information before you start a CEU-eligible course about the amount of credit available, informat the course authors, and other required CEU disclosures. This information must be viewed before a course is started in order for you to be eligib purchase CEU credit after course completion. However, answering "yes" does not obligate you to purchase CEU credits for any course.
If you answer "no", you will not see information about the CEU credits available for courses before you start them or after completing them, an ineligible for CEU credit for these courses. You can change this preference at any time by clicking on a "CEU Information" link or using a "My Proupdate your Profile.
If you're not sure, you can change your answer later.
 Yes No Not sure. Ask me later

Answer the required questions. The most common answer to the one above is "no".

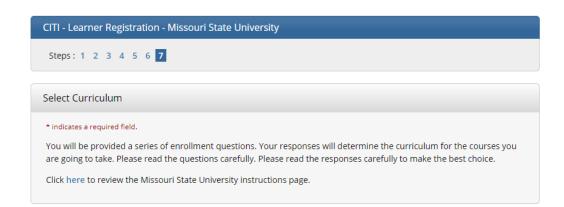
Click "Continue to Step 6"





Fill in at least the 3 required fields in this area. Most students will choose either **Student Researcher – Undergraduate** or **Student Researcher – Graduate** from the "Role in research" drop-down.

Click "Continue to Step 7"



You should now be on this page.

Select the Cirriculum that you would like to take and then click the registration button at the end of the page. For HIPPA training please select HIPS (see below)



Complete Registration